

glassglobal Group / OGIS GmbH – Grafenberger Allee 277-287 - 40237 Düsseldorf (Germany)

2021- 2026 Global Glass Fiber Reinforcements Market - Production and Consumption Professional Analysis (Impact of COVID-19)

This report elaborates the market size, market characteristics, and market growth of the Glass Fiber Reinforcements industry, and breaks down according to the type, application, and consumption area of Glass Fiber Reinforcements. Among them, the report also focused on the production, sales and import and export data of the Glass Fiber Reinforcements market. You can learn about the main production areas and consumption of the products. We have subdivided the consumption of major countries by region.

The report also conducted a PESTEL analysis of the industry to study the main influencing factors and entry barriers of the industry.

In Chapter 3.4 of the report, the impact of the COVID-19 outbreak on the industry was fully assessed. Fully risk assessment and industry recommendations were made for Glass Fiber Reinforcements in a special period. This chapter also compares the markets of Pre COVID-19 and Post COVID-19.

In addition, chapters 8-12 consider the impact of COVID-19 on the regional economy. This is only a sample. The data in sample is not real. And the final report might be different from the sample.

Highlights Players

Key players in the global Glass Fiber Reinforcements market covered in Chapter 13:

- 3B-The Fibreglass Company
- AGY Holding Corp.
- BrajBinani Group Goa Glass Fibre Limited
- Cam ElyafSanayii A.S. (SISECAM Group)
- China Jushi Group Co., Ltd.
- Chongqing Polycomp International Corporation (CPIC)
- Chongging Sanlei Glass Fiber Co., Ltd.
- CPIC Abahsain Fiberglass W.L.L.
- Eastern Industrial Company (EICO)
- Jiangsu Changhai Composite Materials Co., Ltd.
- Johns Manville Corporation
- JSC "Polotsk-Steklovolokno"
- KCC Corporation



- Lanxess AG
- Nippon Electric Glass Co., Ltd.
- Owens Corning
- P-D Glasseiden GmbH Oschatz
- PFG Fiber Glass Corporation
- Saint-Gobain S.A
- Shandong Fiberglass Group Co., Ltd.
- SinomaJinjing Fiberglass Co., Ltd.
- Taishan Fiberglass Inc.
- XingtaiJinniu Fiberglass Co., Ltd.

. . .

Highlights-Types

In Chapter 6, on the basis of types, the Glass Fiber Reinforcements market from 2016 to 2026 is primarily split into:

- Single-end Rovings
- Multi-end Rovings
- Woven Rovings
- Chopped Strands
- Chopped Strand Mat (CSM)
- Continuous Filament Mat (CFM)
- Fabrics
- Others

Highlights-Applications

In Chapter 7, on the basis of applications, the Glass Fiber Reinforcements market from 2016 to 2026 covers:

- Automotive & Transportation
- Marine
- Wind Energy
- Pipes & Tanks
- Building & Construction
- Electricals & Electronics
- Consumer Goods
- Aerospace & Defense
- Other Applications



Highlights-Geodata

Geographically, the detailed analysis of production, trade of the following countries is covered in Chapter 4.2, 5:

- U.S.
- Europe
- China
- Japan
- India

Geographically, the detailed analysis of consumption market share and growth rate of the following regions are covered in Chapter 8, 9, 10, 11, 12:

- United States, Canada, Mexico
- Germany, UK, France, Italy, Spain, Others
- China, Japan, South Korea, Southeast Asia, India, Others
- Saudi Arabia, UAE, South Africa, Others
- Brazil, Others

Based on the Glass Fiber Reinforcements industrial chain, this report mainly elaborates the definition, types, Application and major players of Glass Fiber Reinforcements market in details. Deep analysis about market status (2016-2021E), enterprise competition pattern, advantages and disadvantages of enterprise products, industry development trends (2021E-2026F), regional industrial layout characteristics and macroeconomic policies, industrial policy has also been included.

From raw materials to downstream buyers of this industry will be analyzed scientifically, the feature of product circulation and sales channel will be presented as well. In a word, this report will help you to establish a panorama of industrial development and characteristics of the Glass Fiber Reinforcements market.



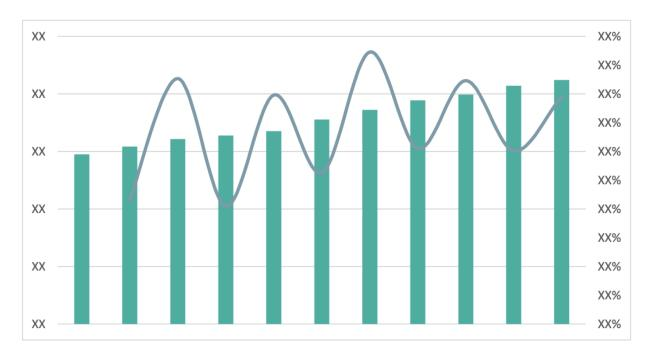
Page 4
Sample of Figures submitted to above topics

Table Glass Fiber Reinforcements Key Market Segments

Segmentation	Sub-category Sub-category
By Product Type	Single-end Rovings Multi-end Rovings
by Application	Automotive & Transportation Marine
By Regions	North America Europe Asia Pacific Middle East & Africa South America

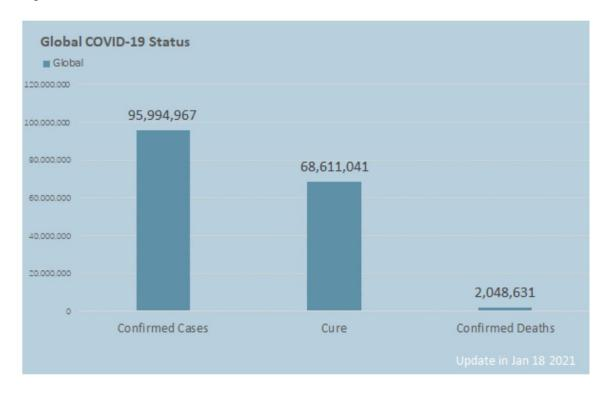
Global Glass Fiber Reinforcements Market Size

Figure Global Glass Fiber Reinforcements Market Size and Growth Rate 2016-2026



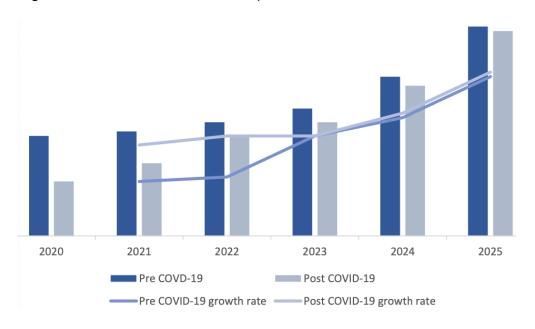


Page 5
Figure Global COVID-19 Status



Pre COVID-19 and Post COVID-19 Market Scenario

Figure Market Size Forecast Comparison of Pre COVID-19 and Post COVID-19





Page 6
Global Glass Fiber Reinforcements Market Value and Market Share by Regions



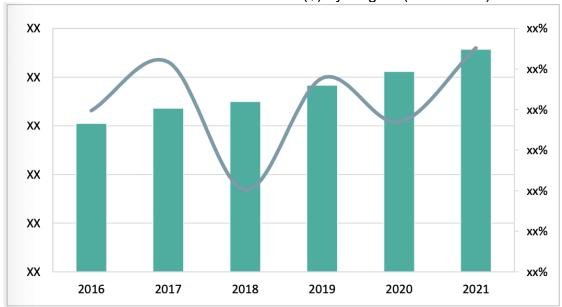


Table Global Glass Fiber Reinforcements Value (\$) by Countries (2016-2021)

	2016	2017	2018	2019	2020	2021
North America						
Europe						
Asia Pacific						
South America						
Middle East and Africa						
Total						

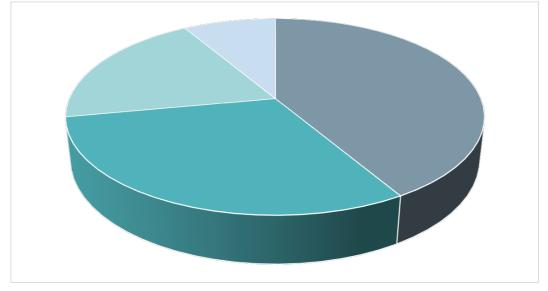


Page 7

Table Global Glass Fiber Reinforcements Value Market Share by Regions (2016-2021)

	2016	2017	2018	2019	2020	2021
North America						
Europe						
Asia Pacific						
South America						
Middle East and Africa						
Total						

Figure Global Glass Fiber Reinforcements Value Market Share by Regions in 2020

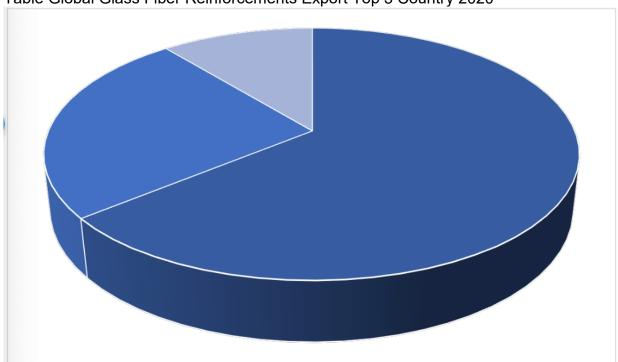




Page 8

Global Glass Fiber Reinforcements Export and Import

Table Global Glass Fiber Reinforcements Export Top 3 Country 2020



Glass Fiber Reinforcements Export and Import (2016-2021)

Table U.S. Glass Fiber Reinforcements Export and Import (2016-2021)

	2016	2017	2018	2019	2020	2021
Import						
Export						



The economy, politics and society of various countries in North America have been seriously affected by the epidemic, and various countries and governments have taken a series of measures to deal with the challenge of COVID-19 epidemic.

As of January 27, 2021, the number of confirmed cases in COVID-19 in North America has reached 29,739,796 and the death toll is 629,628. COVID-19 crisis has a great impact on American labor market. According to the employment situation of the Bureau of Labor Statistics in December 2020, the unemployment rate dropped slightly to 6.7% in November. America is a highly industrialized country with high productivity and the use of modern technology.

In the unprecedented global crisis caused by the spread of COVID-19 pandemic, the Canadian economy is expected to decline by 7.1% in 2020, which is the biggest economic contraction since 1945. Service industry plays a dominant role in Canadian economy: by 2020, it will account for 68% of Canada's GDP and employ more than 79% of the active population.

The education and health sectors are also key to the country's economy. The most active industries in recent years are telecommunications, tourism, internet and aerospace engineering. By 2020, the pandemic will have the greatest impact on travel, entertainment and catering services.

Company profiles

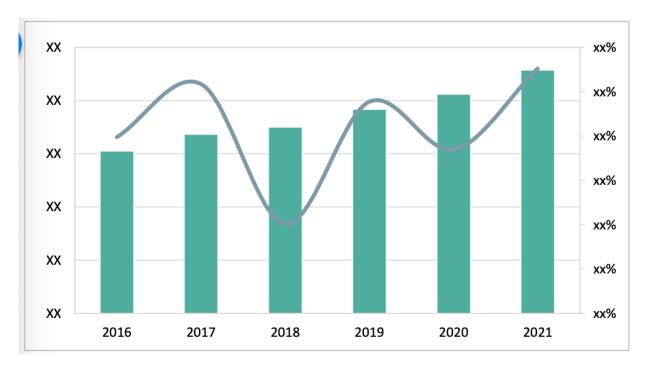
3B-The Fibreglass Company Basic Information

Item	Profile
Company Name	
Website	
Established Time	
Plants Distribution	
Sales Region	
Business Overview	
Contact Information	



	2016	2017	2018	2019	2020	2021
Production						
Price						
Production Value						
Gross						
Gross Margin						

Figure 3B-The Fibreglass Company Production and Growth Rate

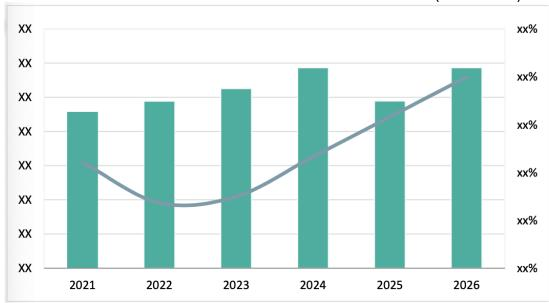




Page 11

Market Forecast - By Regions





Market Forecast - By Type and Applications

Global Glass Fiber Reinforcements Market Forecast Production and Market Share by Types (2021-2026)

Table Global Glass Fiber Reinforcements Market Forecast Production by Types (2021- 2026)

	2021	2022	2023	2024	2025	2026
Single-end Rovings						
Multi-end Rovings						
Total						



Table Global Glass Fiber Reinforcements Market Forecast Production Share by Types (2021-2026)

	2021	2022	2023	2024	2025	2026
Single-end Rovings						
Multi-end Rovings						
Total						

Global Glass Fiber Reinforcements Market Forecast by Applications (2021-2026)

Table Global Glass Fiber Reinforcements Market Forecast Consumption by Applications (2021-2026)

	2021	2022	2023	2024	2025	2026
Automotive & Transportation						
Marine						
Total						

Table Global Glass Fiber Reinforcements Market Forecast Consumption Share by Applications (2021-2026)

	2021	2022	2023	2024	2025	2026
Automotive & Transportation						
Marine						
Total						

Further contact and information via:

glassglobal Group / OGIS GmbH

office@glassglobal.com Tel: 0049 211 280733 17