OGIS GmbH | glassglobal Group | Grafenberger Allee 277-287 | 40237 Düsseldorf (Germany)

<u>Global Laminated Fire-Resistant Glass Market Size, Share and Industry Analysis by Regions,</u> <u>Countries, Types, and Applications, Forecast to 2028</u>

assglo

Table of Content

1 Laminated Fire-Resistant Glass Market Overview 1.1 Market Definition and Product Scope Global Laminated Fire-Resistant Glass Market Size and Growth Rate 2018-2028 12 1.2.1 Global Laminated Fire-Resistant Glass Market Growth or Decline Analysis Market Key Segments Introduction 1.3 Types of Laminated Fire-Resistant Glass 1.3.1 Applications of Laminated Fire-Resistant Glass 1.3.2 1.4 Market Dynamics 1.4.1 **Drivers and Opportunities** 1.4.2 Limits and Challenges Impacts of Global Inflation on Laminated Fire-Resistant Glass Industry 2 Industry Chain 1.4.3 Analysis 2.1 Laminated Fire-Resistant Glass Raw Materials Analysis 2.2 Laminated Fire-Resistant Glass Cost Structure Analysis 2.3 Global Laminated Fire-Resistant Glass Average Price Estimate and Forecast (2018-2028) 2.4 Factors Affecting the Price of Laminated Fire-Resistant Glass Market Channel Analysis 2.5 2.6 Major Downstream Customers Analysis 3 Industry Competitive Analysis 3.1 Market Concentration Ratio and Market Maturity Analysis 3.2 New Entrants Feasibility Analysis 3.3 Substitutes Status and Threats Analysis 4 Company Profiles 4.1 De Saint-Gobain 4.1.1 **De Saint-Gobain Basic Information** Laminated Fire-Resistant Glass Product or Service Characteristics and Specifications 4.1.2 4.1.3 De Saint-Gobain Laminated Fire-Resistant Glass Sales, Price, Value, Gross Margin 2018-2023 4.2 SCHOTT AG 4.2.1 SCHOTT AG Basic Information 4.2.2 Laminated Fire-Resistant Glass Product or Service Characteristics and Specifications 4.2.3 SCHOTT AG Laminated Fire-Resistant Glass Sales, Price, Value, Gross Margin 2018-2023 4.3 **NSG** Pilkington NSG Pilkington Basic Information 4.3.1 4.3.2 Laminated Fire-Resistant Glass Product or Service Characteristics and Specifications 4.3.3 NSG Pilkington Laminated Fire-Resistant Glass Sales, Price, Value, Gross Margin 2018-2023 4.4 Asahi Glass Co. Ltd Asahi Glass Co. Ltd Basic Information 4.4.1 4.4.2 Laminated Fire-Resistant Glass Product or Service Characteristics and Specifications 4.4.3 Asahi Glass Co. Ltd Laminated Fire-Resistant Glass Sales, Price, Value, Gross Margin 2018-2023 4.5 Pvroquard 4.5.1 **Pyroguard Basic Information** 4.5.2 Laminated Fire-Resistant Glass Product or Service Characteristics and Specifications



4.5.3	Pyroguard Laminated Fire-Resistant Glass Sales, Price, Value, Gross Margin 2018-2023
4.6	Promat International NV
4.6.1	Promat International NV Basic Information
4.6.2	Laminated Fire-Resistant Glass Product or Service Characteristics and Specifications
4.6.3	Promat International NV Laminated Fire-Resistant Glass Sales, Price, Value, Gross Margin 2018-2023
17	
4.7	Ravensby Glass Co. Ltd.
4.7.1	Ravensby Glass Co. Ltd. Basic Information
4.7.2	Laminated Fire-Resistant Glass Product or Service Characteristics and Specifications
4.7.3	Ravensby Glass Co. Ltd. Laminated Fire-Resistant Glass Sales, Price, Value, Gross Mar- gin 2018-2023
4.8	AGC Yourglass
4.8.1	AGC Yourglass Basic Information
4.8.2	Laminated Fire-Resistant Glass Product or Service Characteristics and Specifications
4.8.3	AGC Yourglass Laminated Fire-Resistant Glass Sales, Price, Value, Gross Margin 2018- 2023
4.9	SAFTI First Fire Rated Glazing Systems
4.9.1	SAFTI First Fire Rated Glazing Systems Basic Information
4.9.2	Laminated Fire-Resistant Glass Product or Service Characteristics and Specifications
4.9.3	SAFTI First Fire Rated Glazing Systems Laminated Fire-Resistant Glass Sales, Price, Val-
4.0.0	ue, Gross Margin 2018-2023
4.10	Fuso Glass India Pvt. Ltd
4.10.1	Fuso Glass India Pvt. Ltd Basic Information
4.10.1	Laminated Fire-Resistant Glass Product or Service Characteristics and Specifications
4.10.3	Fuso Glass India Pvt. Ltd Laminated Fire-Resistant Glass Sales, Price, Value, Gross Mar- gin 2018-2023
4.11	Laminated Fire-Resistant Glass Market - By Trade Statistics
5.1	Global Laminated Fire-Resistant Glass Export and Import
5.2	United States Laminated Fire-Resistant Glass Export and Import Volume (2018-2023)
5.3	United Kingdom Laminated Fire-Resistant Glass Export and Import Volume (2018-2023)
5.4	China Laminated Fire-Resistant Glass Export and Import Volume (2018-2023)
5.5	Japan Laminated Fire-Resistant Glass Export and Import Volume (2018-2023)
5.6	India Laminated Fire-Resistant Glass Export and Import Volume (2018-2023)
5.7	
6	North America Laminated Fire-Resistant Glass Market Overview Analysis
6.1	North America Laminated Fire-Resistant Glass Market Development Status (2018-2023)
6.2	United States Laminated Fire-Resistant Glass Market Development Status (2018-2023)
6.3	Canada Laminated Fire-Resistant Glass Market Development Status (2018-2023)
6.4	Mexico Laminated Fire-Resistant Glass Market Development Status (2018-2023)
7	Europe Laminated Fire-Resistant Glass Market Overview Analysis
7.1	Europe Laminated Fire-Resistant Glass Market Development Status (2018-2023)
7.2	Germany Laminated Fire-Resistant Glass Market Development Status (2018-2023)
7.3	United Kingdom Laminated Fire-Resistant Glass Market Development Status (2010-2023)
7.3	France Laminated Fire-Resistant Glass Market Development Status (2018-2023)
7.5 7.6	Italy Laminated Fire-Resistant Glass Market Development Status (2018-2023)
7.6	Spain Laminated Fire-Resistant Glass Market Development Status (2018-2023)
8	Asia Pacific Laminated Fire-Resistant Glass Market Overview Analysis
8.1	Asia Pacific Laminated Fire-Resistant Glass Market Development Status (2018-2023)
8.2	China Laminated Fire-Resistant Glass Market Development Status (2018-2023)
8.3	Japan Laminated Fire-Resistant Glass Market Development Status (2018-2023)
8.4	South Korea Laminated Fire-Resistant Glass Market Development Status (2018-2023)
8.5	Southeast Asia Laminated Fire-Resistant Glass Market Development Status (2018-2023)

https://www.glassglobal.com office@glassglobal.com



8.6 India Laminated Fire-Resistant Glass Market Development Status (2018-2023) Middle East and Africa Laminated Fire-Resistant Glass Market Overview Analysis 9 9.1 Middle East and Africa Laminated Fire-Resistant Glass Market Development Status (2018-2023) 92 Saudi Arabia Laminated Fire-Resistant Glass Market Development Status (2018-2023) 9.3 UAE Laminated Fire-Resistant Glass Market Development Status (2018-2023) 9.4 South Africa Laminated Fire-Resistant Glass Market Development Status (2018-2023) 10 South America Laminated Fire-Resistant Glass Market Overview Analysis 10.1 South America Laminated Fire-Resistant Glass Market Development Status (2018-2023) 10.2 Brazil Laminated Fire-Resistant Glass Market Development Status (2018-2023) 10.3 Argentina Laminated Fire-Resistant Glass Market Development Status (2018-2023) Laminated Fire-Resistant Glass Market - By Regions 11 11.1 Global Laminated Fire-Resistant Glass Sales by Regions (2018-2023) 11.2 Global Laminated Fire-Resistant Glass Value by Regions (2018-2023) 11.3 Laminated Fire-Resistant Glass Value and Growth Rate (2018-2023) by Regions 11.3.1 North America Laminated Fire-Resistant Glass Value and Growth Rate (2018-2023) 11.3.2 Europe Laminated Fire-Resistant Glass Value and Growth Rate (2018-2023) 11.3.3 Asia Pacific Laminated Fire-Resistant Glass Value and Growth Rate (2018-2023) 11.3.4 Middle East and Africa Laminated Fire-Resistant Glass Value and Growth Rate (2018-2023) 11.3.5 South America Laminated Fire-Resistant Glass Value and Growth Rate (2018-2023) 12 Laminated Fire-Resistant Glass Market - By Types Global Laminated Fire-Resistant Glass Sales by Types 12.1 12.1.1 Global Laminated Fire-Resistant Glass Sales by Types (2018-2023) 12.1.2 Global Laminated Fire-Resistant Glass Sales Market Share by Types (2018-2023) 122 Global Laminated Fire-Resistant Glass Value by Types 12.2.1 Global Laminated Fire-Resistant Glass Value by Types (2018-2023) 12.2.2 Global Laminated Fire-Resistant Glass Value Market Share by Types (2018-2023) 12.3 Global Laminated Fire-Resistant Glass Price Trends by Types (2018-2023) 12.4 Heat Insulation Sales and Price (2018-2023) 12.4.1 Global Heat Insulation Sales and Growth Rate (2018-2023) 12.4.2 Global Heat Insulation Price (2018-2023) 12.5 No Heat Insulation Sales and Price (2018-2023) 12.5.1 Global No Heat Insulation Sales and Growth Rate (2018-2023) 12.5.2 Global No Heat Insulation Price (2018-2023) 13 Laminated Fire-Resistant Glass Market - By Applications 13.1 Global Laminated Fire-Resistant Glass Sales by Applications 13.1.1 Global Laminated Fire-Resistant Glass Sales by Applications (2018-2023) 13.1.2 Global Laminated Fire-Resistant Glass Sales Market Share by Applications (2018-2023) 13.2 Global Laminated Fire-Resistant Glass Value by Applications Global Laminated Fire-Resistant Glass Value by Applications (2018-2023) 13.2.1 13.2.2 Global Laminated Fire-Resistant Glass Value Market Share by Applications (2018-2023) 13.3 Household Sales, Revenue and Growth Rate (2018-2023) 13.4 Commercial Sales, Revenue and Growth Rate (2018-2023) 14 Laminated Fire-Resistant Glass Market Forecast - By Types and Applications 14.1 Global Laminated Fire-Resistant Glass Market Forecast by Types 14.1.1 Global Laminated Fire-Resistant Glass Sales by Types (2023-2028) 14.1.2 Global Laminated Fire-Resistant Glass Value by Types (2023-2028) 14.1.3 Global Laminated Fire-Resistant Glass Value and Growth Rate by Type (2023-2028) 14.1.4 Global Laminated Fire-Resistant Glass Price Trends by Types (2023-2028) 14.2 Global Laminated Fire-Resistant Glass Market Forecast by Applications 14.2.1 Global Laminated Fire-Resistant Glass Sales by Applications (2023-2028)



- 14.2.2 Global Laminated Fire-Resistant Glass Value by Applications (2023-2028)
- 14.2.3 Global Laminated Fire-Resistant Glass Value and Growth Rate by Application (2023-2028)
- 15 Laminated Fire-Resistant Glass Market Forecast By Regions and Major Countries
- 15.1 Global Laminated Fire-Resistant Glass Sales by Regions (2023-2028)
- 15.2 Global Laminated Fire-Resistant Glass Value by Regions (2023-2028)
- 15.3 North America Laminated Fire-Resistant Glass Value by Countries (2023-2028)
- 15.4 Europe Laminated Fire-Resistant Glass Value by Countries (2023-2028)
- 15.5 Asia Pacific Laminated Fire-Resistant Glass Value by Countries (2023-2028)
- 15.6Middle East and Africa Laminated Fire-Resistant Glass Value by Countries (2023-2028)15.7South America Laminated Fire-Resistant Glass Value by Countries (2023-2028) 16 Re-
- search Methodology and Data Source
- 16.1 Research Methodology
- 16.2 Research Data Source
- 16.2.1 Secondary Data 16.2.2 Primary Data
- 16.2.2 Primary Data 16.2.3 Legal Disclaimer

List of Tables and Figures

- Table Laminated Fire-Resistant Glass Definition
- Figure Laminated Fire-Resistant Glass Picture
- Figure Global Laminated Fire-Resistant Glass Sales and Growth Rate 2018-2028
- Figure Global Laminated Fire-Resistant Glass Value and Growth Rate 2018-2028
- Table Global Laminated Fire-Resistant Glass Market Growth or Decline Analysis
- Table Laminated Fire-Resistant Glass Key Market Segments
- Table Different Types of Laminated Fire-Resistant Glass
- Figure Global Laminated Fire-Resistant Glass Market (\$) Share by Types in 2022
- Table Different Applications of Laminated Fire-Resistant Glass
- Figure Global Laminated Fire-Resistant Glass Market (\$) Share by Applications in 2022
- Table Drivers and Opportunities
- Table Limits and Challenges
- Table Impacts of Global Inflation on Laminated Fire-Resistant Glass Industry
- Table Laminated Fire-Resistant Glass Raw Materials Analysis
- Table Laminated Fire-Resistant Glass Cost Structure Analysis
- Figure Global Laminated Fire-Resistant Glass Average Price Estimate and Forecast (2018-2028)
- Table Factors Affecting the Price of Laminated Fire-Resistant Glass
- Table Market Channel Analysis
- Table Major Downstream Customers Analysis
- Figure Market Concentration Ratio and Market Maturity Analysis
- Table New Entrants Feasibility Analysis
- Table Substitutes Status and Threats Analysis
- Table De Saint-Gobain Profile
- Table Laminated Fire-Resistant Glass Product or Service Characteristics and Specifications
- Table De Saint-Gobain Sales, Price, Value, Gross Margin 2018-2023
- Figure De Saint-Gobain Sales and Growth Rate
- Figure De Saint-Gobain Value (\$) Market Share 2018-2023
- Table SCHOTT AG Profile



- Table Laminated Fire-Resistant Glass Product or Service Characteristics and Specifications
- Table SCHOTT AG Sales, Price, Value, Gross Margin 2018-2023
- Figure SCHOTT AG Sales and Growth Rate
- Figure SCHOTT AG Value (\$) Market Share 2018-2023
- Table NSG Pilkington Profile
- Table Laminated Fire-Resistant Glass Product or Service Characteristics and Specifications
- Table NSG Pilkington Sales, Price, Value, Gross Margin 2018-2023
- Figure NSG Pilkington Sales and Growth Rate
- Figure NSG Pilkington Value (\$) Market Share 2018-2023
- Table Asahi Glass Co. Ltd Profile
- Table Laminated Fire-Resistant Glass Product or Service Characteristics and Specifications
- Table Asahi Glass Co. Ltd Sales, Price, Value, Gross Margin 2018-2023
- Figure Asahi Glass Co. Ltd Sales and Growth Rate
- Figure Asahi Glass Co. Ltd Value (\$) Market Share 2018-2023
- Table Pyroguard Profile
- Table Laminated Fire-Resistant Glass Product or Service Characteristics and Specifications
- Table Pyroguard Sales, Price, Value, Gross Margin 2018-2023
- Figure Pyroguard Sales and Growth Rate
- Figure Pyroguard Value (\$) Market Share 2018-2023
- Table Promat International NV Profile
- Table Laminated Fire-Resistant Glass Product or Service Characteristics and Specifications
- Table Promat International NV Sales, Price, Value, Gross Margin 2018-2023
- Figure Promat International NV Sales and Growth Rate
- Figure Promat International NV Value (\$) Market Share 2018-2023
- Table Ravensby Glass Co. Ltd. Profile
- Table Laminated Fire-Resistant Glass Product or Service Characteristics and Specifications
- Table Ravensby Glass Co. Ltd. Sales, Price, Value, Gross Margin 2018-2023
- Figure Ravensby Glass Co. Ltd. Sales and Growth Rate
- Figure Ravensby Glass Co. Ltd. Value (\$) Market Share 2018-2023
- Table AGC Yourglass Profile
- Table Laminated Fire-Resistant Glass Product or Service Characteristics and Specifications
- Table AGC Yourglass Sales, Price, Value, Gross Margin 2018-2023
- Figure AGC Yourglass Sales and Growth Rate
- Figure AGC Yourglass Value (\$) Market Share 2018-2023
- Table SAFTI First Fire Rated Glazing Systems Profile
- Table Laminated Fire-Resistant Glass Product or Service Characteristics and Specifications
- Table SAFTI First Fire Rated Glazing Systems Sales, Price, Value, Gross Margin 2018-2023
- Figure SAFTI First Fire Rated Glazing Systems Sales and Growth Rate
- Figure SAFTI First Fire Rated Glazing Systems Value (\$) Market Share 2018-2023
- Table Fuso Glass India Pvt. Ltd Profile



- Table Laminated Fire-Resistant Glass Product or Service Characteristics and Specifications
- Table Fuso Glass India Pvt. Ltd Sales, Price, Value, Gross Margin 2018-2023
- Figure Fuso Glass India Pvt. Ltd Sales and Growth Rate
- Figure Fuso Glass India Pvt. Ltd Value (\$) Market Share 2018-2023
- Figure Global Laminated Fire-Resistant Glass Export Top 3 Country 2022
- Figure Global Laminated Fire-Resistant Glass Import Top 3 Country 2022
- Table United States Laminated Fire-Resistant Glass Export and Import Volume (2018-2023)
- Table United Kingdom Laminated Fire-Resistant Glass Export and Import Volume (2018-2023)
- Table China Laminated Fire-Resistant Glass Export and Import Volume (2018-2023)
- Table Japan Laminated Fire-Resistant Glass Export and Import Volume (2018-2023)
- Table India Laminated Fire-Resistant Glass Export and Import Volume (2018-2023)
- Table North America Laminated Fire-Resistant Glass Sales by Countries (2018-2023)
- Table North America Laminated Fire-Resistant Glass Sales Market Share by Countries (2018-2023)
- Figure United States Laminated Fire-Resistant Glass Market Sales and Growth Rate (2018-2023)
- Figure Canada Laminated Fire-Resistant Glass Market Sales and Growth Rate (2018-2023)
- Figure Mexico Laminated Fire-Resistant Glass Market Sales and Growth Rate (2018-2023)
- Table Europe Laminated Fire-Resistant Glass Sales by Countries (2018-2023)
- Table Europe Laminated Fire-Resistant Glass Sales Market Share by Countries (2018-2023)
- Figure Germany Laminated Fire-Resistant Glass Market Sales and Growth Rate (2018-2023)
- Figure United Kingdom Laminated Fire-Resistant Glass Market Sales and Growth Rate (2018-2023)
- Figure France Laminated Fire-Resistant Glass Market Sales and Growth Rate (2018-2023)
- Figure Italy Laminated Fire-Resistant Glass Market Sales and Growth Rate (2018-2023)
- Figure Spain Laminated Fire-Resistant Glass Market Sales and Growth Rate (2018-2023)
- Table Asia Pacific Laminated Fire-Resistant Glass Sales by Countries (2018-2023)
- Table Asia Pacific Laminated Fire-Resistant Glass Sales Market Share by Countries (2018-2023)
- Figure China Laminated Fire-Resistant Glass Market Sales and Growth Rate (2018-2023)
- Figure Japan Laminated Fire-Resistant Glass Market Sales and Growth Rate (2018-2023)
- Figure South Korea Laminated Fire-Resistant Glass Market Sales and Growth Rate (2018-2023)
- Figure Southeast Asia Laminated Fire-Resistant Glass Market Sales and Growth Rate (2018-2023)
- Figure India Laminated Fire-Resistant Glass Market Sales and Growth Rate (2018-2023)
- Table Middle East and Africa Laminated Fire-Resistant Glass Sales by Countries (2018-2023)
- Table Middle East and Africa Laminated Fire-Resistant Glass Sales Market Share by Countries (2018-2023)
- Figure Saudi Arabia Laminated Fire-Resistant Glass Market Sales and Growth Rate (2018-2023)
- Figure UAE Laminated Fire-Resistant Glass Market Sales and Growth Rate (2018-2023)



- Figure South Africa Laminated Fire-Resistant Glass Market Sales and Growth Rate (2018-2023)
- Table South America Laminated Fire-Resistant Glass Sales by Countries (2018-2023)
- Table South America Laminated Fire-Resistant Glass Sales Market Share by Countries (2018-2023)
- Figure Brazil Laminated Fire-Resistant Glass Market Sales and Growth Rate (2018-2023)
- Figure Argentina Laminated Fire-Resistant Glass Market Sales and Growth Rate (2018-2023)
- Table Global Laminated Fire-Resistant Glass Sales by Regions (2018-2023)
- Table Global Laminated Fire-Resistant Glass Sales Market Share by Regions (2018-2023)
- Table Global Laminated Fire-Resistant Glass Value by Regions (2018-2023)
- Table Global Laminated Fire-Resistant Glass Value Market Share by Regions (2018-2023)
- Figure North America Laminated Fire-Resistant Glass Value and Growth Rate (2018-2023)
- Figure Europe Laminated Fire-Resistant Glass Value and Growth Rate (2018-2023)
- Figure Asia Pacific Laminated Fire-Resistant Glass Value and Growth Rate (2018-2023)
- Figure Middle East and Africa Laminated Fire-Resistant Glass Value and Growth Rate (2018-2023)
- Figure South America Laminated Fire-Resistant Glass Value and Growth Rate (2018-2023)
- Table Global Laminated Fire-Resistant Glass Sales by Types (2018-2023)
- Table Global Laminated Fire-Resistant Glass Sales Market Share by Types (2018-2023)
- Figure Global Laminated Fire-Resistant Glass Sales Market Share by Type (2018-2023)
- Table Global Laminated Fire-Resistant Glass Value by Types (2018-2023)
- Table Global Laminated Fire-Resistant Glass Value Market Share by Types (2018-2023)
- Figure Global Laminated Fire-Resistant Glass Value Market Share by Type (2018-2023)
- Table Global Laminated Fire-Resistant Glass Price Trends by Types (2018-2023)
- Figure Global Heat Insulation Sales and Growth Rate (2018-2023)
- Figure Global Heat Insulation Price (2018-2023)
- Figure Global No Heat Insulation Sales and Growth Rate (2018-2023)
- Figure Global No Heat Insulation Price (2018-2023)
- Table Global Laminated Fire-Resistant Glass Sales by Applications (2018-2023)
- Table Global Laminated Fire-Resistant Glass Sales Market Share by Applications (2018-2023)
- Figure Global Laminated Fire-Resistant Glass Sales Market Share by Application (2018-2023)
- Table Global Laminated Fire-Resistant Glass Value by Applications (2018-2023)
- Table Global Laminated Fire-Resistant Glass Value Market Share by Applications (2018-2023)
- Figure Global Laminated Fire-Resistant Glass Value Market Share by Application (2018-2023)
- Figure Global Household Sales and Growth Rate (2018-2023)
- Figure Global Household Revenue and Growth Rate (2018-2023)
- Figure Global Commercial Sales and Growth Rate (2018-2023)
- Figure Global Commercial Revenue and Growth Rate (2018-2023)
- Table Global Laminated Fire-Resistant Glass Sales by Types (2023-2028)
- Table Global Laminated Fire-Resistant Glass Sales Market Share by Types (2023-2028)
- Table Global Laminated Fire-Resistant Glass Value (\$) by Types (2023-2028)
- Table Global Laminated Fire-Resistant Glass Value Market Share by Types (2023-2028)
- Figure Global Laminated Fire-Resistant Glass Value (\$) and Growth Rate of Heat Insulation (2023-2028)

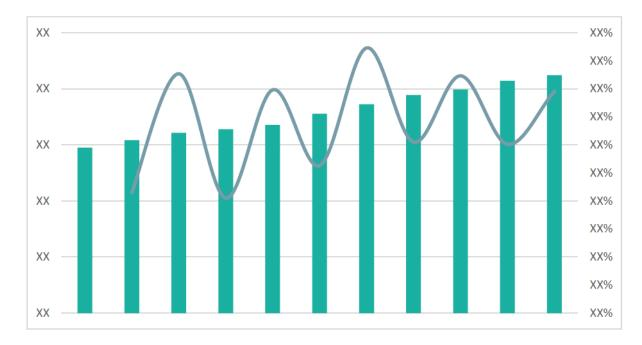


- Figure Global Laminated Fire-Resistant Glass Value (\$) and Growth Rate of No Heat Insulation (2023-2028)
- Table Global Laminated Fire-Resistant Glass Price Trends by Types (2023-2028)
- Table Global Laminated Fire-Resistant Glass Sales by Applications (2023-2028)
- Table Global Laminated Fire-Resistant Glass Sales Market Share by Applications (2023-2028)
- Table Global Laminated Fire-Resistant Glass Value (\$) by Applications (2023-2028)
- Table Global Laminated Fire-Resistant Glass Value Market Share by Applications (2023-2028)
- Figure Global Laminated Fire-Resistant Glass Value (\$) and Growth Rate of Household (2023-2028)
- Figure Global Laminated Fire-Resistant Glass Value (\$) and Growth Rate of Commercial (2023-2028)
- Table Global Laminated Fire-Resistant Glass Sales by Regions (2023-2028)
- Table Global Laminated Fire-Resistant Glass Sales Market Share by Regions (2023-2028)
- Figure Global Sales and Growth Rate Forecast (2023-2028)
- Table Global Laminated Fire-Resistant Glass Value (\$) by Regions (2023-2028)
- Table Global Laminated Fire-Resistant Glass Value Market Share by Regions (2023-2028)
- Figure Global Value and Growth Rate Forecast (2023-2028)
- Table North America Laminated Fire-Resistant Glass Value by Countries (2023-2028)
- Table North America Laminated Fire-Resistant Glass Value Market Share by Countries (2023-2028)
- Figure North America Value and Growth Rate Forecast (2023-2028)
- Table Europe Laminated Fire-Resistant Glass Value by Countries (2023-2028)
- Table Europe Laminated Fire-Resistant Glass Value Market Share by Countries (2023-2028)
- Figure Europe Value and Growth Rate Forecast (2023-2028)
- Table Asia Pacific Laminated Fire-Resistant Glass Value by Countries (2023-2028)
- Table Asia Pacific Laminated Fire-Resistant Glass Value Market Share by Countries (2023-2028)
- Figure Asia Pacific Value and Growth Rate Forecast (2023-2028)
- Table Middle East and Africa Laminated Fire-Resistant Glass Value by Countries (2023-2028)
- Table Middle East and Africa Laminated Fire-Resistant Glass Value Market Share by Countries (2023-2028)
- Figure Middle East and Africa Value and Growth Rate Forecast (2023-2028)
- Table South America Laminated Fire-Resistant Glass Value by Countries (2023-2028)
- Table South America Laminated Fire-Resistant Glass Value Market Share by Countries (2023-2028)
- Figure South America Value and Growth Rate Forecast (2023-2028)
- Key Data from Primary
- Figure Industry Insight from Professional Leaders



1.2 Global Laminated Fire-Resistant Glass Market Size and Growth Rate 2018-2028





1.3.1 Types of Laminated Fire-Resistant Glass

Table Different Types of Laminated Fire-Resistant Glass

Types	Description
Heat Insulation	
No Heat Insulation	

OGIS GmbH Grafenberger Allee 277-287 40237 Düsseldorf, Germany Tel.: +49-211-280733-0 Fax: +49-211-280733-22 Managing Owner : Dipl.-Ing. André Ommer https://www.glassglobal.com office@glassglobal.com Deutsche Bank Düsseldorf - Germany IBAN: DE63 3007 0024 0636 4004 00 BIX DEUTDEDBDUE



2.2 Laminated Fire-Resistant Glass Cost Structure Analysis

Table Laminated Fire-Resistant Glass Cost Structure Analysis

ltem	Description

3.1 Market Concentration Ratio and Market Maturity Analysis

Figure Market Concentration Ratio and Market Maturity Analysis



Go to Market Strategy - Market Maturity

OGIS GmbH Grafenberger Allee 277-287 40237 Düsseldorf, Germany Tel.: +49-211-280733-0 Fax: +49-211-280733-22 Managing Owner : Dipl.-Ing. André Ommer https://www.glassglobal.com office@glassglobal.com Deutsche Bank Düsseldorf - Germany IBAN: DE63 3007 0024 0636 4004 00 BIX DEUTDEDBDUE



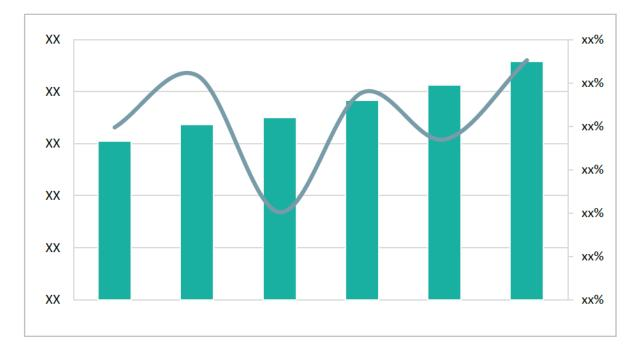
4.1.1 De Saint-Gobain Basic Information

Table De Saint-Gobain Profile

Item	Profile
Company Name	
Website	
Established Time	
Plants Distribution	
Sales Region	
Business Overview	
Contact Information	

4.7.3 Ravensby Glass Co. Ltd. Laminated Fire-Resistant Glass Sales, Price, Value, Gross Margin 2018-2023

Figure Ravensby Glass Co. Ltd. Sales and Growth Rate



Managing Owner : Dipl.-Ing. André Ommer https://www.glassglobal.com office@glassglobal.com Deutsche Bank Düsseldorf - Germany IBAN: DE63 3007 0024 0636 4004 00 BIX DEUTDEDBDUE



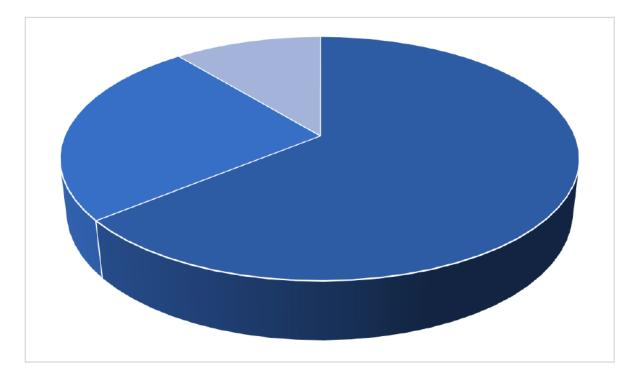
4.10.1 Fuso Glass India Pvt. Ltd Basic Information

Table Fuso Glass India Pvt. Ltd Profile

Item	Profile
Company Name	
Website	
Established Time	
Plants Distribution	
Sales Region	
Business Overview	
Contact Information	

5.1 Global Laminated Fire-Resistant Glass Export and Import

Figure Global Laminated Fire-Resistant Glass Export Top 3 Country 2022



OGIS GmbH Grafenberger Allee 277-287 40237 Düsseldorf, Germany Tel.: +49-211-280733-0 Fax: +49-211-280733-22 Managing Owner : Dipl.-Ing. André Ommer https://www.glassglobal.com office@glassglobal.com

Deutsche Bank Düsseldorf - Germany IBAN: DE63 3007 0024 0636 4004 00 BIX DEUTDEDBDUE



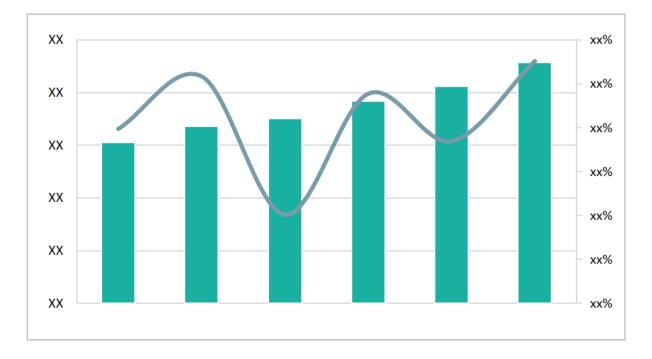
8.1 Asia Pacific Laminated Fire-Resistant Glass Market Development Status (2018-2023)

Table Asia Pacific Laminated Fire-Resistant Glass Sales by Countries (2018-2023)

	2018	2019	2020	2021	2022	2023
China						
Japan						
South Korea						
Southeast Asia						
India						
Others						
Total						

8.6 India Laminated Fire-Resistant Glass Market Development Status (2018-2023)

Figure India Laminated Fire-Resistant Glass Market Sales and Growth Rate (2018-2023)



Managing Owner : Dipl.-Ing. André Ommer

https://www.glassglobal.com office@glassglobal.com Deutsche Bank Düsseldorf - Germany IBAN: DE63 3007 0024 0636 4004 00 BIX DEUTDEDBDUE



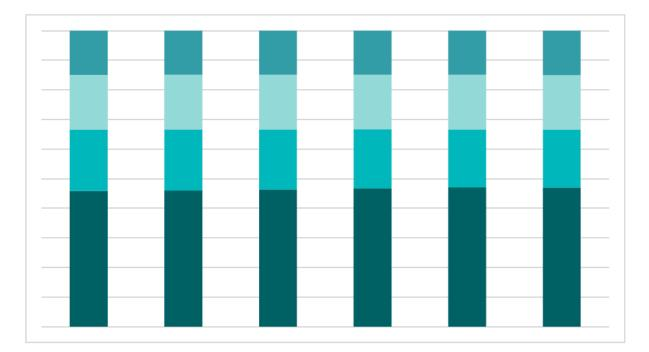
12.1.1 Global Laminated Fire-Resistant Glass Sales by Types (2018-2023)

Table Global Laminated Fire-Resistant Glass Sales by Types (2018-2023)

	2018	2019	2020	2021	2022	2023
Heat Insulation						
No Heat Insulation						
Total						

12.2.2 Global Laminated Fire-Resistant Glass Value Market Share by Types (2018-2023)

Figure Global Laminated Fire-Resistant Glass Value Market Share by Type (2018-2023)



Managing Owner : Dipl.-Ing. André Ommer https://www.glassglobal.com office@glassglobal.com

Deutsche Bank Düsseldorf - Germany IBAN: DE63 3007 0024 0636 4004 00 BIX DEUTDEDBDUE



13.1.2 Global Laminated Fire-Resistant Glass Sales Market Share by Applications (2018-2023)

Table Global Laminated Fire-Resistant Glass Sales Market Share by Applications (2018-2023)

	2018	2019	2020	2021	2022	2023	
Household							
Commercial							
Total							

13.3 Household Sales, Revenue and Growth Rate (2018-2023)

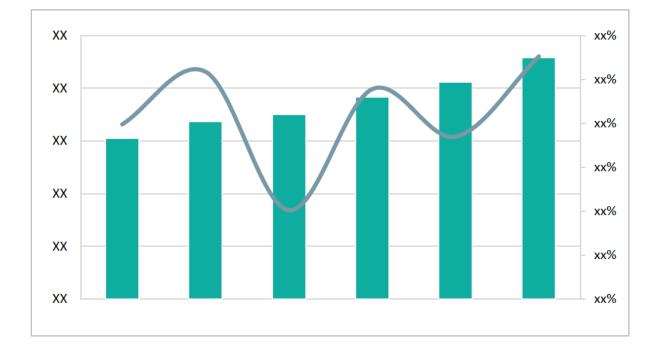


Figure Global Household Sales and Growth Rate (2018-2023)

OGIS GmbH Grafenberger Allee 277-287 40237 Düsseldorf, Germany Tel.: +49-211-280733-0 Fax: +49-211-280733-22 Managing Owner : Dipl.-Ing. André Ommer https://www.glassglobal.com office@glassglobal.com Deutsche Bank Düsseldorf - Germany IBAN: DE63 3007 0024 0636 4004 00 BIX DEUTDEDBDUE



15.2 Global Laminated Fire-Resistant Glass Value by Regions (2023-2028)

Table Global Laminated Fire-Resistant Glass Value (\$) by Regions (2023-2028)

	2023	2024	2025	2026	2027	2028
North America						
Europe						
Asia Pacific						
Middle East and Africa						
South America						
Total						

15.6 Middle East and Africa Laminated Fire-Resistant Glass Value by Countries (2023-2028)

Figure Middle East and Africa Value and Growth Rate Forecast (2023-2028)

Managing Owner : Dipl.-Ing. André Ommer https://www.glassglobal.com office@glassglobal.com Deutsche Bank Düsseldorf - Germany IBAN: DE63 3007 0024 0636 4004 00 BIX DEUTDEDBDUE



Version August 2023

Above is just an abstract of the final study and content may vary upon current findings and changing market situation.

More information via:

glassglobal Group / OGIS GmbH Grafenberger Allee 277-287 40327 Düsseldorf

Mrs. Bettina Heuter Marketing Director

Email: office@glassglobal.com

Phone 0049 211 280733-0